


_ = ••••

BOUNDARY LOCATIONS AND PROPOSED WORKS ARE TO BE CONFIRMED BY A REGISTERED SURVEYOR

DO NOT SCALE DRAWINGS - USE FIGURED DIMENSIONS ONLY. ANY ERRORS & OMISSIONS TO BE VERIFIED WITH THE DESIGNER PRIOR TO COMMENCEMENT ON SITE.

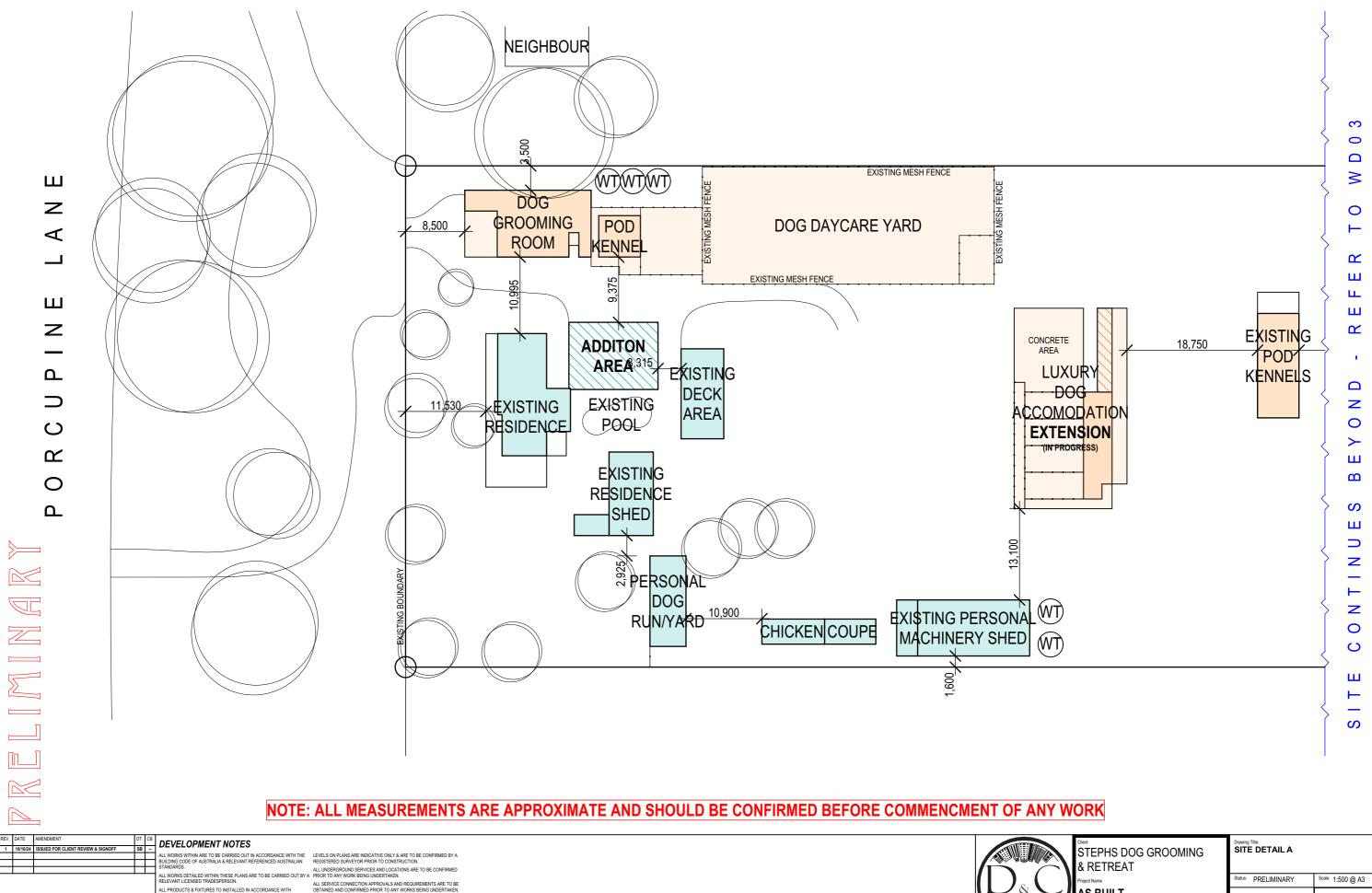




STEPHS DOG GROOMING & RETREAT

AS BUILT 59 PORCUPINE LANE TINTINHULL NSW 2352

Drawing Title: LOCATION PLAN	
Status: PRELIMINARY	Scale: 1:1000 @ A3
Project No:	Sheet No.:
22034_2	WD1
Plot Date:	10/10/2024



BOUNDARY LOCATIONS AND PROPOSED WORKS ARE TO BE CONFIRMED

ALL PRODUCTS & FIXTURES TO INSTALLED IN ACCORDANCE WITH MANUFACTURERS DETAILS & RELEVANT AUSTRALIAN STANDARDS.

PLANS ARE TO BE READ IN CONJUNCTION WITH PLANS AND DOCUMENTATION PROVIDED BY RELEVANT CONSULTANTS SUCH AS ENGINEERS, ENERGY ASSESSORS ETC.

WORKS ARE NOT TO BE UNDERTAKEN UNLESS PLANS ARE MARKED "CONSTRUCTION".

ANY ERRORS & OMISSIONS TO BE VERIFIED WITH THE DESIGNER PRIOR TO COMMENCEMENT ON SITE.


DO NOT SCALE DRAWINGS - USE FIGURED DIMENSIONS ONLY.

. . . .



AS BUILT 59 PORCUPINE LANE TINTINHULL NSW 2352

Drawing Title:	
Status: PRELIMINARY	Scale: 1:500 @ A3
Project No:	Sheet No.:
22034_2	WD2
Plot Date:	10/10/2024



Status: PRELIMINARY	^{Scale:} 1:500 @ A3
Project No: 22034_2	Sheet No.: WD3
	40/40/2024